

TOPICS

Demographic Characteristics
Housing Characteristics
Social Characteristics
Economic Characteristics



How We Compare With Other Texas Cities



INTRODUCTION

This presentation shows a comparison of certain Demographic, Housing, Social and Economic Characteristics between the City of Houston and five largest cities in Texas with population totals of more than half a million (500,000). Cities in descending order of population are as follows:

- 1. Houston
- 2. San Antonio
- 3. Dallas
- 4. Austin
- Fort Worth
- 6. El Paso



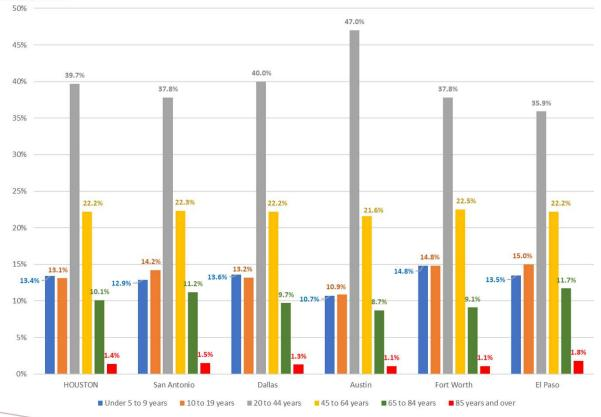
DEMOGRAPHIC CHARACTERISTICS 2022



Age Group Distribution Population by Age



Source: IPUMS NHGIS, University of Minnesota, www.nhgis.org. Census American Community Survey 5 - Year Estimates 2018-2022



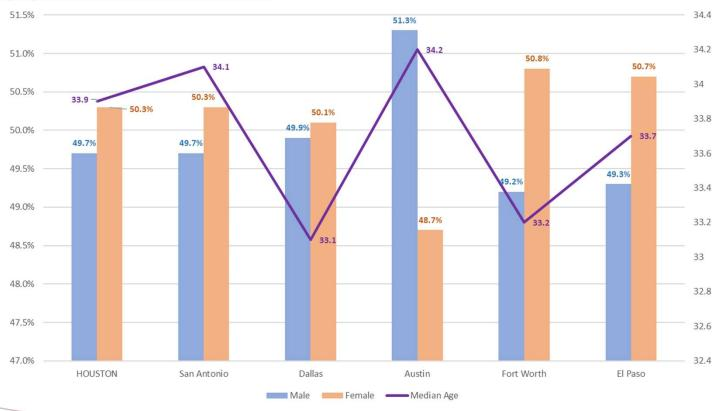
Demographic Characteristics

Gender Distribution and Median Age

Male and Female Population, Median Age (Years)

Source: IPUMS NHGIS, University of Minnesota, www.nhgis.org. Census American Community Survey 5 - Year Estimates 2018-2022





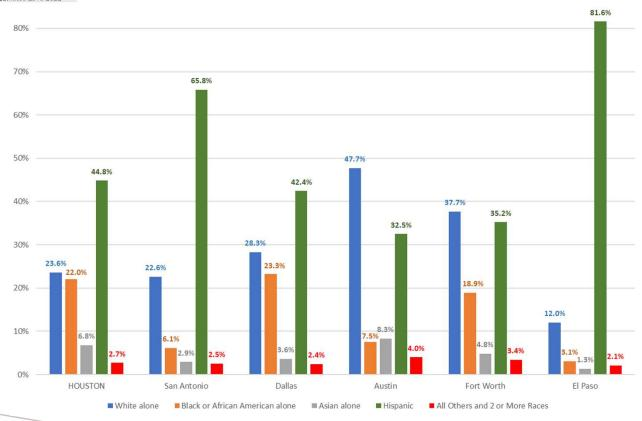
Demographic Characteristics

6

Race/Ethnicity Breakup Population by Race/Ethnicity

PLANNING & DEVELOPMENT DEPARTMENT

Source: IPUMS NHGIS, University of Minnesota, www.nhgis.org. Census American Community Survey 5 -Year Estimates 2018-2022



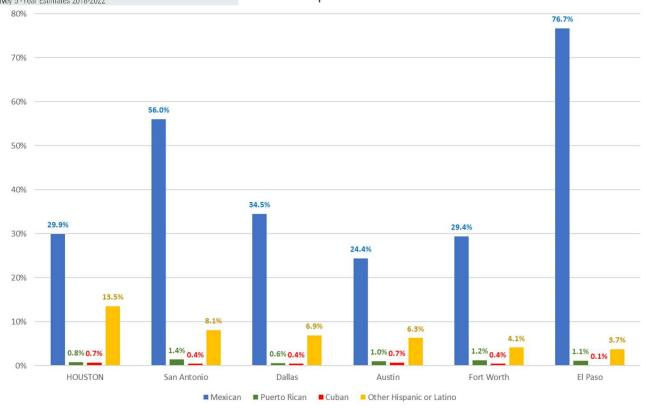
Demographic Characteristics

Hispanic/Latino Population Breakup

Hispanic or Latino Population by Origin

Source: IPUMS NHGIS, University of Minnesota, www.nhgis.org. Census American Community Survey 5 - Year Estimates 2018-2022





Demographic Characteristics

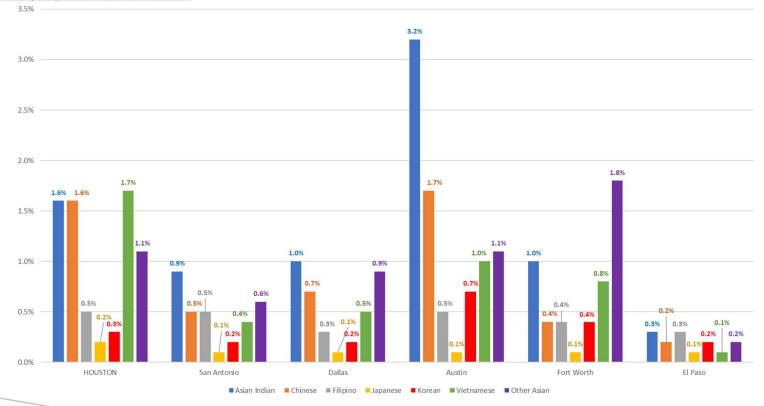
8

Asian Population Breakup

Asian Population by Origin

Source: IPUMS NHGIS, University of Minnesota, www.nhgis.org. Census American Community Survey 5 - Year Estimates 2018-2022





Demographic Characteristics

9





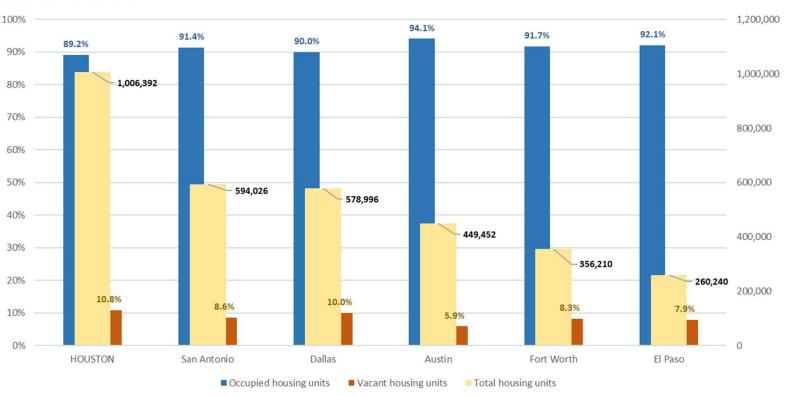
HOUSING CHARACTERISTICS 2022

Housing Units by Occupancy

Occupied and Vacant Units

Source: IPUMS NHGIS, University of Minnesota, www.nhgis.org. Census American Community Survey 5 - Year Estimates 2018-2022



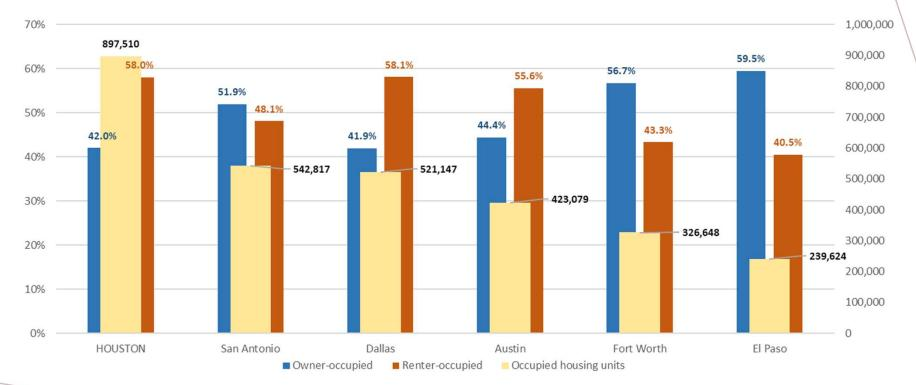


Occupied Housing Units by Tenure

Owner Occupied and Renter Occupied Units

Source: IPUMS NHGIS, University of Minnesota, www.nhgis.org. Census American Community Survey 5 - Year Estimates 2018-2022





Single Family and Duplex Units Characteristics

Number of Units in Structure

Source: IPUMS NHGIS, University of Minnesota, www.nhgis.org. Census American Community Survey 5 - Year Estimates 2018-2022



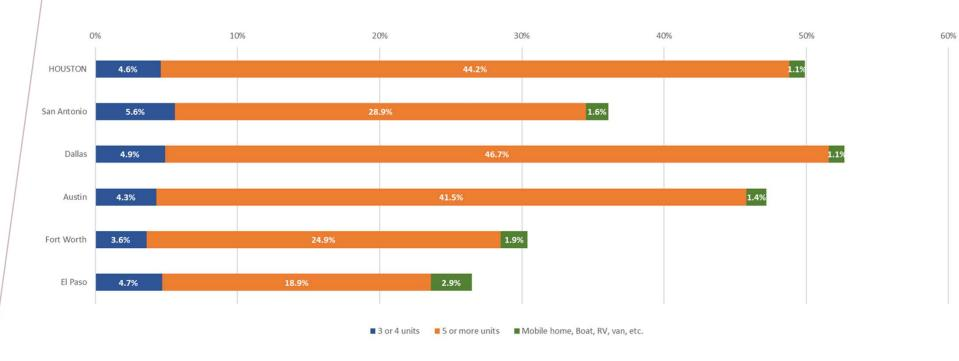


Multi-Family and Other Units Characteristics

Number of Units in Structure

Source: IPUMS NHGIS, University of Minnesota, www.nhgis.org. Census American Community Survey 5 - Year Estimates 2018-2022





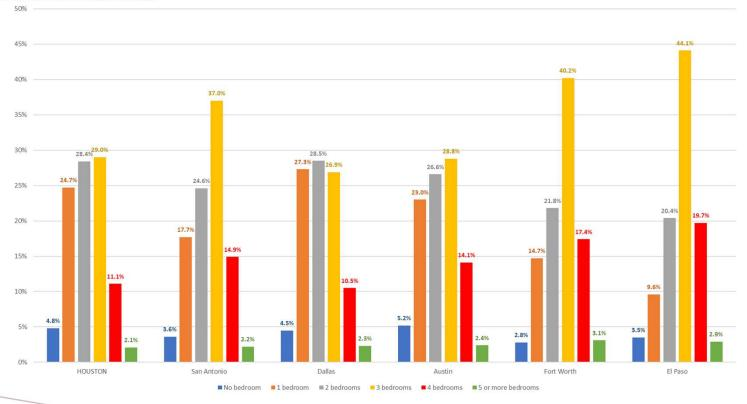
Housing Characteristics

14

Number of Bedrooms Housing Units



Source: IPUMS NHGIS, University of Minnesota, www.nhgis.org. Census American Community Survey 5 - Year Estimates 2018-2022



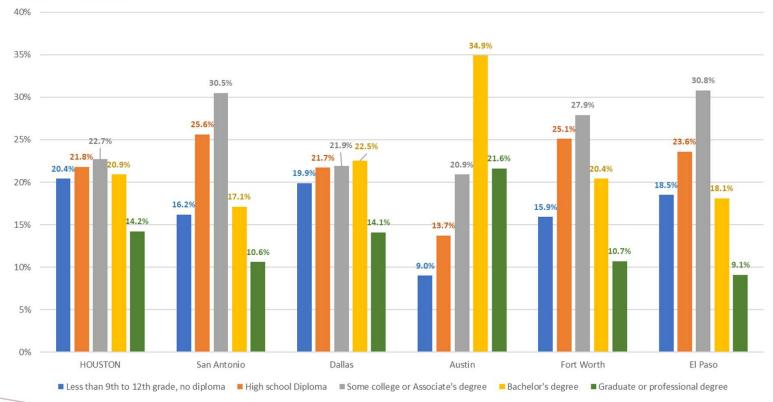


Educational Attainment

Population 25 Years and Older

Source: IPUMS NHGIS, University of Minnesota, www.nhgis.org. Census American Community Survey 5 - Year Estimates 2018-2022



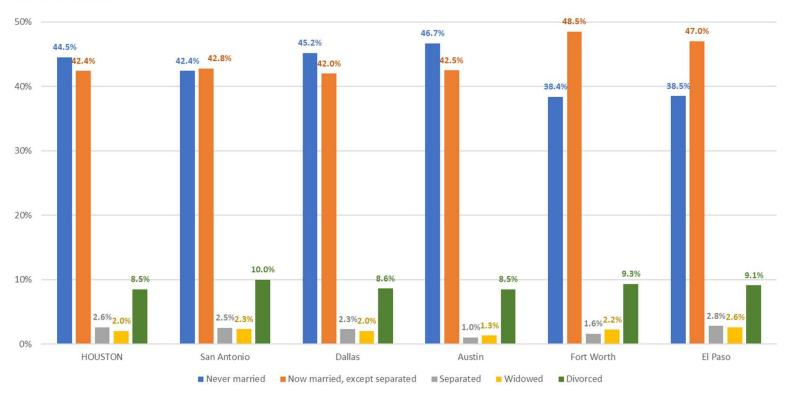


Marital Status: Males

Population 16 Years and Older

Source: IPUMS NHGIS, University of Minnesota, www.nhgis.org. Census American Community Survey 5 - Year Estimates 2018-2022



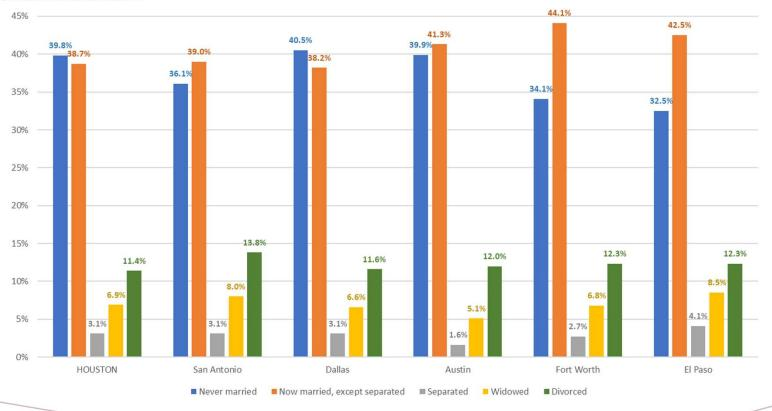


Marital Status: Females

Population 16 Years and Older

Source: IPUMS NHGIS, University of Minnesota, www.nhgis.org. Census American Community Survey 5 - Year Estimates 2018-2022





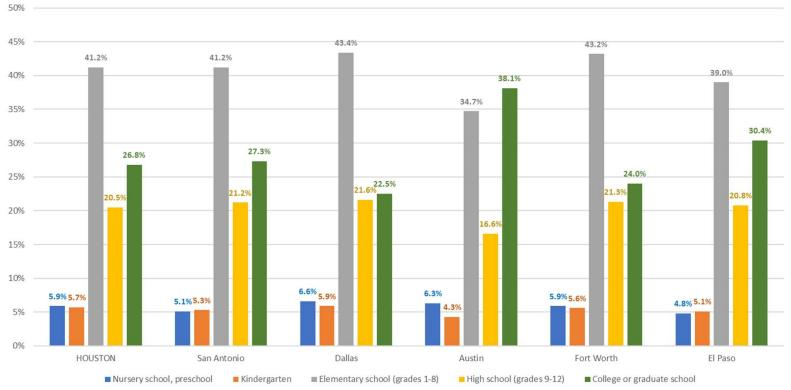
Sample Footer Text

School Enrollment

Population 3 Years and Older Enrolled in School

Source: IPUMS NHGIS, University of Minnesota, www.nhgis.org. Census American Community Survey 5 - Year Estimates 2018-2022



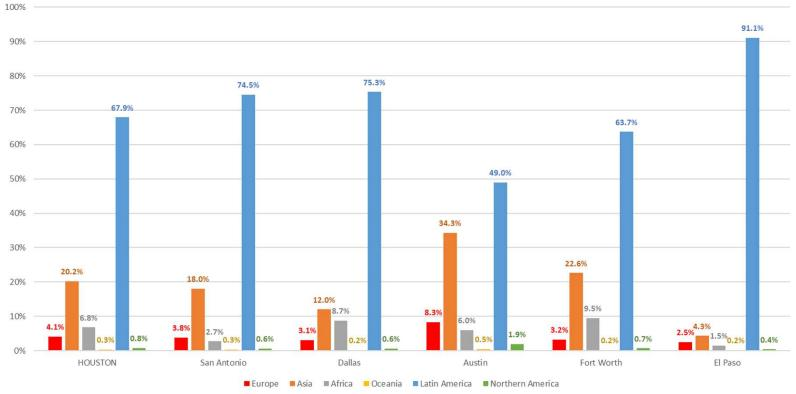


Place of Birth

Foreign Born Population

Source: IPUMS NHGIS, University of Minnesota, www.nhgis.org. Census American Community Survey 5 -Year Estimates 2018-2022



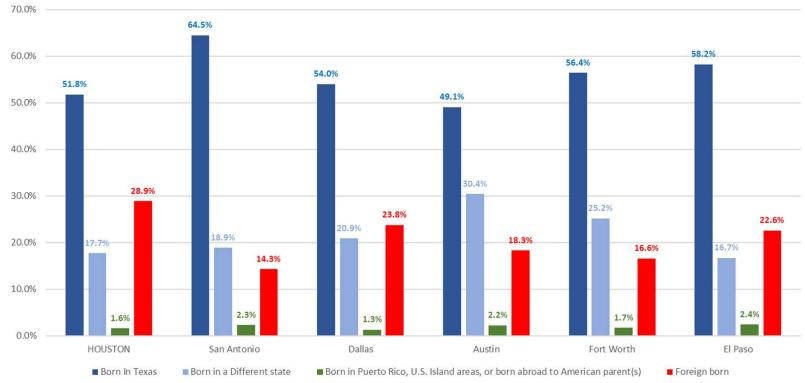


Place of Birth

Total Population

Source: IPUMS NHGIS, University of Minnesota, www.nhgis.org. Census American Community Survey 5 - Year Estimates 2018-2022



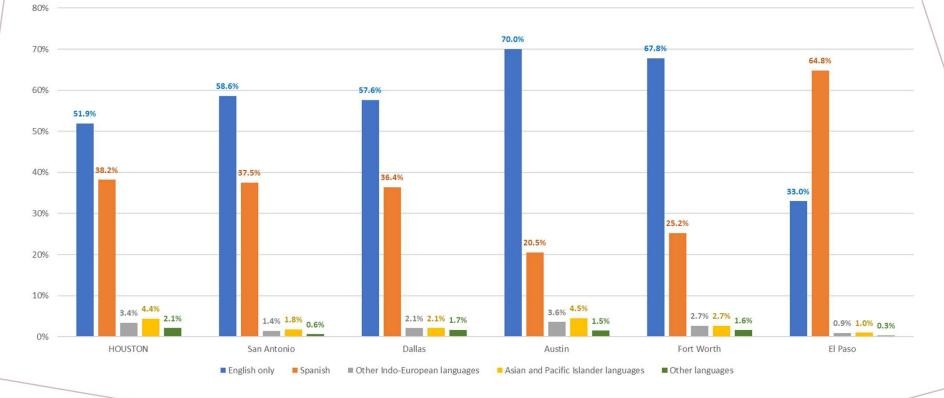


Language Spoken at Home

Population 5 Years and Older

Source: IPUMS NHGIS, University of Minnesota, www.nhgis.org. Census American Community Survey 5 - Year Estimates 2018-2022





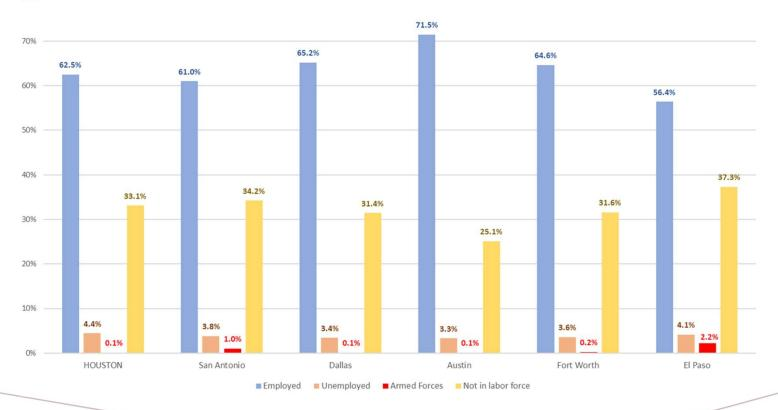


Employment Status Population 16 Years and Older

PLANNING & DEVELOPMENT DEPARTMENT

Source: IPUMS NHGIS, University of Minnesota, www.nhgis.org. Census American Community Survey 5 -Year Estimates 2018-2022

80%

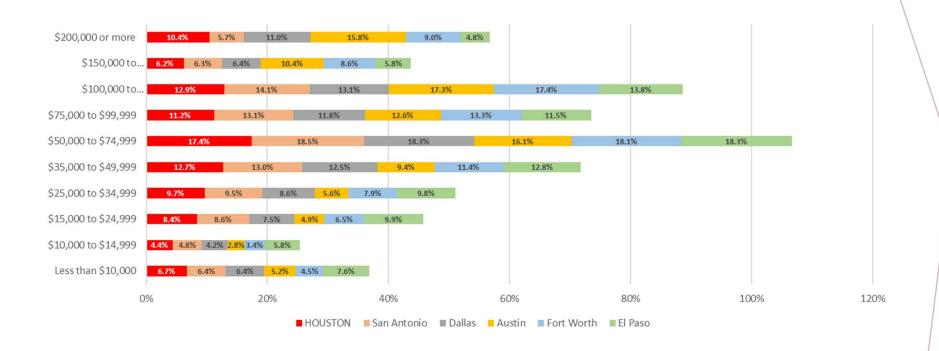


Household Income (and Benefits) Ranges

Population 15 Years and Older

Source: IPUMS NHGIS, University of Minnesota, www.nhgis.org. Census American Community Survey 5 - Year Estimates 2018-2022









Source: IPUMS NHGIS, University of Minnesota, www.nhgis.org. Census American Community Survey 5 -Year Estimates 2018-2022



